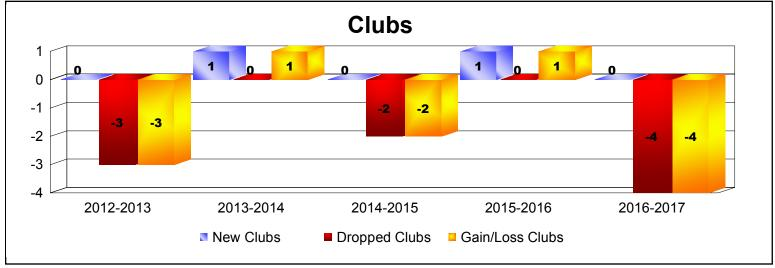
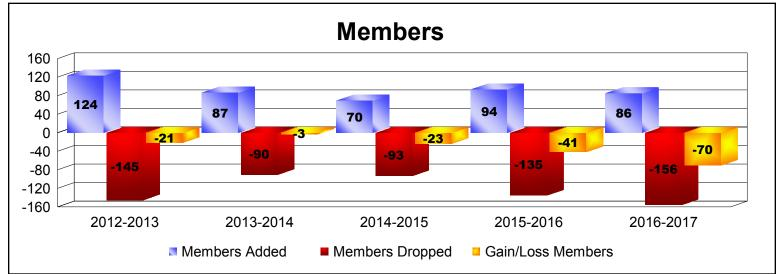
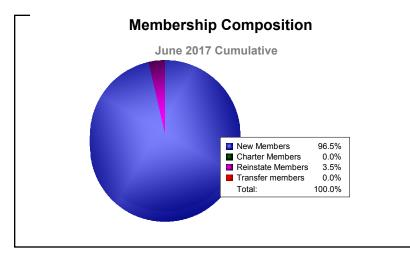
District 7 O

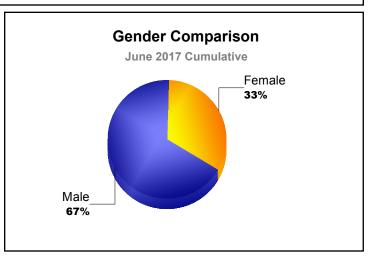
As of June 2017 Cumulative

Year	New Clubs	Dropped Clubs	Gain/ Loss Clubs	New Members	Charter Members	Reinstate Members	Transfer Members	Total Member Added	Total Members Dropped	Gain/ Loss Members
2012-2013	0	-3	-3	94	19	4	7	124	-145	-21
2013-2014	1	0	1	58	24	2	3	87	-90	-3
2014-2015	0	-2	-2	62	1	3	4	70	-93	-23
2015-2016	1	0	1	66	26	2	0	94	-135	-41
2016-2017	0	-4	-4	83	0	3	0	86	-156	-70
Average	0	-2	-1	73	14	3	3	92	-124	-32









MBR0065 Page 1 of 1 7/21/2017 12:52:29PM